Enrollment form


Record Status Dashboard (all records)

Displayed below is a table listing all existing records/responses and their status for every data collection instrument (and if longitudinal, for every event). You may click any of the colored buttons in the table to open a new tab/window in your browser to view that record on that particular data collection instrument. Please note that if your form-level user privileges are restricted for certain data collection instruments, you will only be able to view those instruments, and if you belong to a Data Access Group, you will only be able to view records that belong to your group.

| Incomplete | (no data saved) ? |
|---|---------------------------|
| Ouverified | Partial Survey Response |
| Complete | Completed Survey Response |
| Many statuses (mixed) | Many statuses (all same |

| Dashboard display | red: [Default dashboard] 🔻 | | | |
|--------------------|------------------------------|---------------------|-----------|------------------|
| Displaying Data Ac | cess Group ALL 🔻 | | | |
| Displaying record | Page 1 of 1: "1" through "3" | of 3 records | ALL (3) ▼ | records per page |

Displaying: Instrument status only | Lock status only | All status types



Enrollment form status as appears in record dashboard for all records. Must complete enrollment form before can use other forms.


Record Home Page

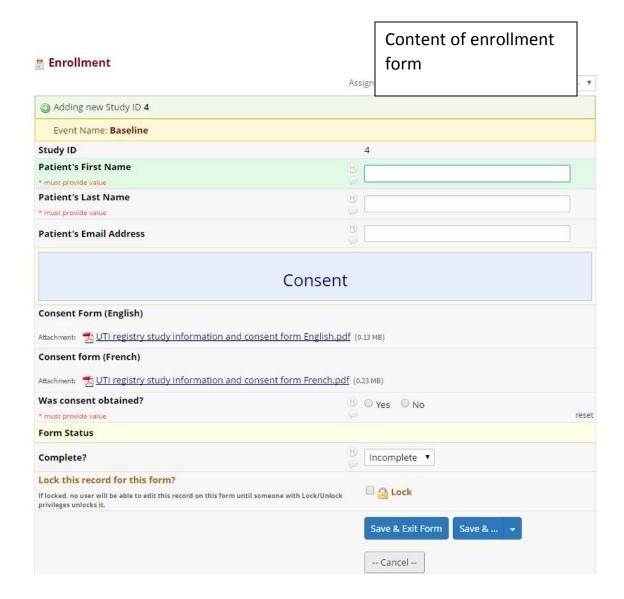
The grid below displays the form-by-form progress of data entered for the currently selected record. You may click on the colored status icons to access that form/event.

௴ Choose action for record ▽

| Legend for status icons: | |
|------------------------------|------------------------------|
| Incomplete | Incomplete (no data saved) ? |
| Unverified | Partial Survey Response |
| Complete | Completed Survey Response |
| Many statuses (mixed) | Many statuses (all same) |

Study ID 1





Enrollment form

